



Performance Management Academy

Using Data and Evidence to Develop Policy Responses to COVID-19 – *Public Data Dashboard*

October 15, 2020

Introductions



Madhu Vulimiri Senior Strategy Advisor Office of the Secretary NC DHHS

NC Department of Health and Human Services



MEDICAID



FOSTER CARE



PRENATAL PROGRAMS





FOOD AND NUTRITION BENEFITS



REGULATION OF HEALTHCARE FACILITIES

NCDHHS Strategic Goals

- Advance the health and well-being of North Carolinians utilizing the programmatic tools of our Department.
- Build an <u>innovative</u>, <u>coordinated</u>, <u>and whole-person</u> <u>centered system</u> that addresses medical and nonmedical drivers of health.
- Turn the tide on North Carolina's opioid crisis.
- Ensure all NC children <u>get a healthy start and develop</u> to their full potential in safe and nurturing families, schools and communities.
- Achieve operational excellence.

NCDHHS COVID-19 Data Goals



Data reporting balances transparency, public health, and patient privacy as we respond to the COVID-19 crisis

Data is updated consistently and used to inform state-level decisions



Data is understandable and can be used by the public to inform local decision making

Data is disaggregated to be able to identify trends among different groups (age, gender, race, ethnicity, county)

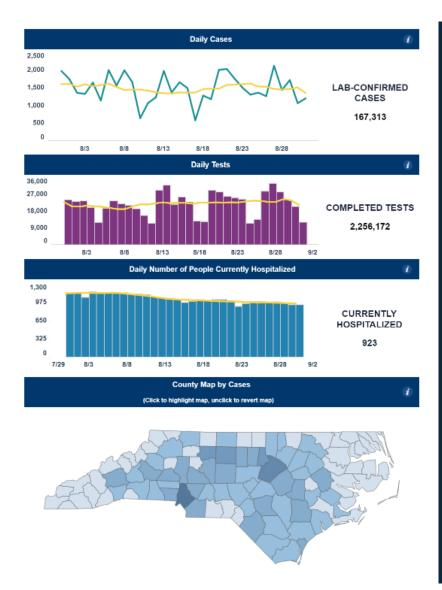


COVID-19 Decision Making

On April 27th, NC launched its key metrics, which have been used as indicators of COVID's impact on NC, and used to inform measures to slow the spread of COVID-19



NC COVID-19 Dashboard



Dashboard

CLI Surveillance

Cases

Testing

Hospitalizations

Contact Tracing

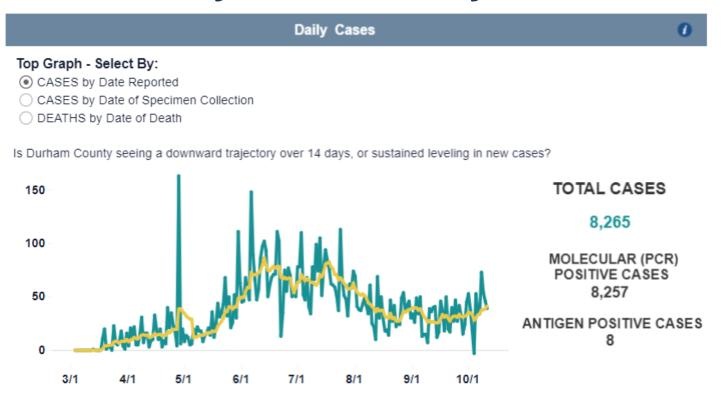
PPE

Outbreaks and Clusters

Reports

About the Data

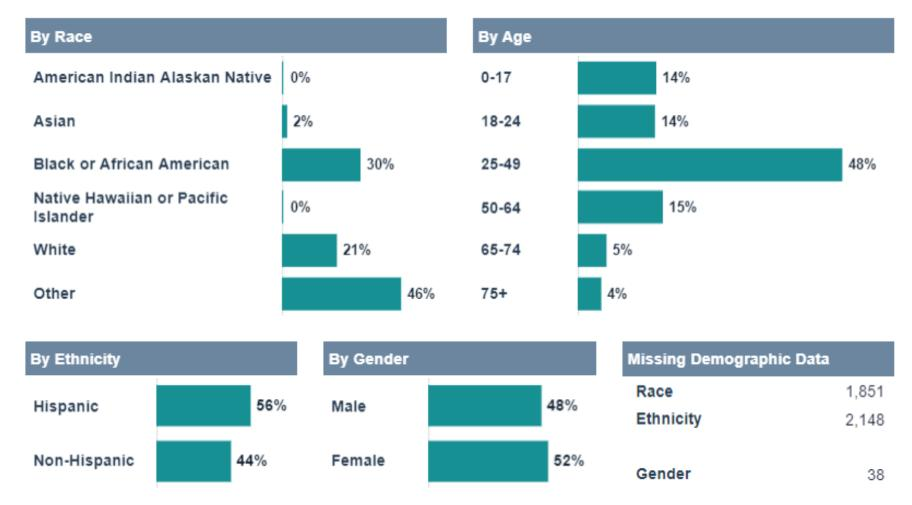
Data can be analyzed at county level



Molecular (PCR) positive cases represent confirmed cases, and antigen positive cases represent probable cases of COVID-19, in accordance with CDC case classification guidelines. The terms "confirmed" and "probable" are used nationally to standardize case classifications for public health surveillance but should not be used to interpret the utility or validity of any laboratory test type.

| Demographic Data - Cases | | | |
|--------------------------|---|---------------------|----------------------------|
| Select county: | | Durham County Cooca | Select demographic metric: |
| Durham County | • | Durham County Cases | CASES |
| | | 8,265 | ○ DEATHS |

Data is disaggregated by race, ethnicity, gender, age



Dashboard provides explanatory notes for lay audience

About the Data

How does NCDHHS define and collect NC COVID-19 dashboard data?

COVID-19 Cases and Deaths

How are cases and deaths counted in NC?

A "COVID-19 case" is a person who received a positive COVID-19 test result. People are only counted as a case once, even if they have multiple positive tests.

Starting September 25, 2020, the North Carolina Department of Health and Human Services (NCDHHS) began reporting on two new measures on the NC COVID-19 Dashboard: 1. Antigenpositive cases and deaths, and 2. Antigen tests completed. This change was made in accordance with recently updated case classification guidelines from the Centers for Disease Control and Prevention .

NC COVID-19 Dashboard

- Consistently adding information to dashboard
 - Launched in March
 - 5/20 launched interactive version of dashboard
 - 6/22 added new data about outbreaks and clusters in child care and school settings
 - 7/19 added new data about hospital capacity & trends; case and death counts searchable by county
 - 8/26 added average turnaround time for testing
 - 9/25 added antigen testing info (positive cases & deaths diagnosed with an antigen test, # antigen tests completed daily)
- Received A+ from <u>COVID Tracking Project</u>

Current data quality grade

To help the public understand how well each state is performing, we have assigned each state a data-quality grade based on our assessment of the completeness of their reporting. <u>Learn more</u>



QUESTIONS?