## Agency Closeout Job Aid

## Contents (Numbers Correspond to Checklist)

Preface	1
Closeout Overview	1
NC IBIS vs. Legacy IBIS	2
1. NCFS-IBIS Budget Reconciliation	2
2. Review for Negative Budgets	4
3 & 4. Review for Over-Expended Funds & Accounts	6
5. Over-Realized Receipts	8
6. Salary Reserve Balances	9
7. Special Funds	10
8&9. Federal Funds	11
10. Reserve Accounts	11
11. No budget recorded in clearing budget funds and/or clearing accounts	12
12. Carryforward	12
13 & 14. Allotments	12
15. Reversions – Year-End Only	14

## **Preface**

This document is intended to be a job aid used by state agencies and the North Carolina School of Science and Math (NCSSM) during the quarterly and year-end closeout processes. Universities other than NCSSM should use the University Closeout Job Aid on OSBM's website.

The document details (1) why each check is an important part of budget maintenance, (2) agency responsibility for performing each check, and (3) a step-by-step process for completing each check. For ease, the number of each step in this job aid corresponds with the numbers on the Agency Closeout Certification Form Checklist and the NCFS Closeout Excel Template. Performing these checks and correcting any problems identified should be done prior to signing and submitting the agency closeout certification form to the Office of State Budget and Management (OSBM), which is included in the Closeout Memo on OSBM's website.

## Closeout Overview

OSBM requires agencies and NCSSM to close out each quarter and at the end of the fiscal year using the instructions in this job aid. It is required that the process outlined in this job aid and corresponding Excel

review job aid be completed and the Excel workbook with check list be returned via email to the assigned OSBM analyst.

At the end of each fiscal year, agencies receive closeout instructions in the form of an OSBM memo. Agencies and NCSSM should use this job aid, along with the OSBM closeout memo, to ensure closeout is completed accurately. These job aids should also be used during the quarterly closeout but given special emphasis during year-end closeout.

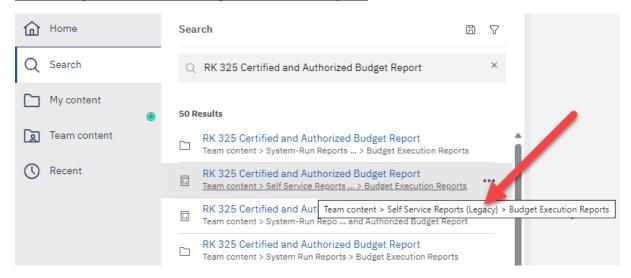
## NC IBIS vs. Legacy IBIS

NC IBIS is the system for North Carolina state government budgeting that manages budget revisions and allotments and houses budget reports. IBIS is in the North Carolina Finance System (NCFS) chart of accounts. NC IBIS works best with the Microsoft Edge browser. NC IBIS is available at this link: <a href="http://ibis.nc.gov/ibis-webapp">http://ibis.nc.gov/ibis-webapp</a>

Legacy IBIS provides read-only access to a copy of IBIS as of Oct 4th, 2023. This may be helpful for research and inquiry into older transactions, <u>but is not be relevant to any SFY2024-25 budget and/or transactions</u>. The data in Legacy IBIS is in the NCAS-based chart of accounts. It is displayed as it appeared before being converted to the new NCFS-based chart of accounts. Legacy IBIS is available at this link: <a href="http://legacy.ibis.nc.gov/ibis-webapp">http://legacy.ibis.nc.gov/ibis-webapp</a>

All reports, both Legacy and non-Legacy, are in the "Reports" module of IBIS. IBIS Reports are in "Self Service Reports" and "System Run Reports". Legacy IBIS Reports are in "Self Service Reports (Legacy)" and "System-Run Reports (Legacy)"

Hover over the gray information to confirm that you are running the correct version of the report. <u>For</u> closeout, agencies should be using current NC IBIS reports.



## 1. NCFS-IBIS Budget Reconciliation

Reconciling budgets between North Carolina Financial System (NCFS) and Integrated Budget Information System (IBIS) is the first, high-level budget review that should be completed before quarterly and year-end closeout. The check is intended to ensure that IBIS and NCFS budgets match and is important because the budget is tracked simultaneously in both the state's Accounting System (NCFS) and Budget

System (IBIS). In the case of state agencies, discrepancies most frequently arise when accounts used in IBIS have not been validated in NCFS, which is known as a "validation error." In this case, an IBIS revision will fail to crosswalk to NCFS, creating the discrepancy.

Utilizing the IBIS RK15 report to identify all IBIS budget revisions approved for a specific NCFS Chart of Accounts ("COA") combination in the Budget Fund can be helpful in identifying the budget revision that may not be reflected on the NCFS reports.

**Responsibility for Reconciliation Check:** Agencies and NCSSM for the full NCFS COA combination; and OSBM at the budget code and budget fund levels.

### To perform the check:

## NCFS Agencies and NCSSM ONLY

From the IBIS Reports menu, retrieve the Previous Month Comparison of BD 701 and RK 325
report, which lists discrepancies by BRU, budget code, budget fund, and account (IBIS Location:
Team Content > System-Run Reports > Budget Execution Reports > Previous Month Comparison
of BD 701 and RK 325).

Previous Month Comparison of BD701 and RK325 Location

Check for any differences between IBIS and NCFS at the budget code, budget fund, and full NCFS
COA. If discrepancies exist, the report will list them. The cause of any discrepancies will need to
be identified and corrected before closeout.

Previous Month Comparison Excel Export from IBIS

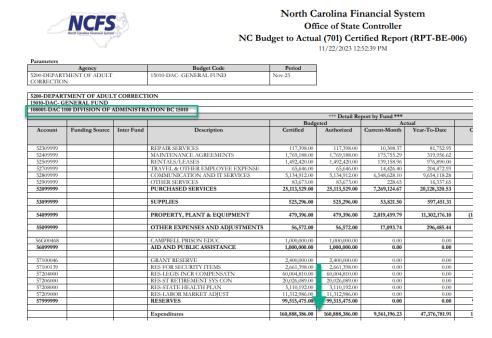


**NCFS Interface Agencies** 

- Run the NCFS BD 701 and IBIS RK 325 reports. The RK 325 Report can be found in the IBIS report folder (IBIS Location: Team Content > System-Run Reports > Budget Execution Reports > RK 325 Certified and Authorized Budget Report).
- 2. Compare IBIS certified and authorized budgets at the budget fund level to NCFS certified and authorized budgets at the budget fund level. Check each individual budget fund code.

nelBIS		325-Budget Approve Summary by I Biennium 202	und
15010-A	dult Correction - General Fund		
		2023-24	2023-24
Budget Fund	Fund Title	Certified	Authorized
Require	ments		
108001	DAC 1100 DIVISION OF ADMINISTRATIO BC 15010	N \$160,888,386	\$160,888,386
108002	DAC 1115 VICTIMS' SERVICES BC 15010	\$2,555,965	\$2,555,965
108020	DAC 1255 DAC CRV FACILITY BC 15010	\$15,421,712	\$15,421,712
108021	DAC 1260 DCC MANAGEMENT BC 15010	\$3,358,172	\$3,358,172
108025	DAC 1265 DCC-INTERSTATE COMPACT 15010	BC \$825,232	\$825,232
108026	DAC 1270 DCC REGULAR PROBATION E 15010	3C \$229,148,123	\$229,148,123
108027	DAC 1275 DCC COMMUNITY SUPERVISI PROGRAMS BC 15010	ON \$12,789,201	\$12,789,201

Perform this same check at the full NCFS COA. Interface agencies are responsible for the accuracy of this check. Your OSBM analyst will not perform this check.



3. The cause of any discrepancies – e.g., a validation error – will need to be identified and corrected before closeout.

## 2. Review for Negative Budgets

Reviewing for negative budgets is a simple, but important process. The budget reflects what an agency is authorized to spend. Negative budgets increase the risk of spending more than your budgeted authority. For example, if a negative budget occurs in the supplies line item, the unspent budget in other line items

must offset this negative amount. This becomes a significant problem if the budget for mandatory expenditures, such as salary, ends up serving as the offset for the negative budget in the supplies line item. There may be special circumstances in which negative budgets are authorized, such as negative reserves enacted by the General Assembly.

**Responsibility for Negative Budget Check:** Agencies at detailed account level and OSBM at budget code and budget fund levels.

### To perform the check:

## **NCFS Agencies and NCSSM Only**

Run the Previous Month Negative Budget (Cert/Auth) report in IBIS (IBIS Location: Team Content
 System-Run Reports > Budget Execution Reports > Previous Month Negative Budget
 (Cert/Auth)).



Pr	revi	ous Month Negative Budg			
Account Code	~	OSC Actual Amot ▼	OSC Certified Amou	OSC Authorized Amou >	OSC Over Expendit₁ ▼
52840000		\$36,762.81	\$15,000.00	(\$17,771.00)	(\$54,533.81)
52840000		\$0.00	(\$100.00)	\$0.00	\$0.00

Previous Month Negative Budget Report

- 2. Filter the report by budget code and review budget for negatives:
  - a. At the NCFS Natural Account AND Funding Source for accounts 51XXXXXXX;
  - b. At the NCFS Natural Account level for accounts 52XXXXXX through 58XXXXXX.
- 3. If negative budgets exist, they will be listed in the report. Any negative budgets that are not in a negative reserve account will require a budget revision to correct them.

### **NCFS Interface Agencies**

1. Review the BD 701 at the following levels to identify any negative budgets:

- a. At the NCFS Natural Account AND Funding Source for accounts 51XXXXXXX;
- b. At the NCFS Natural Account level for accounts 52XXXXXX through 58XXXXXX
- 2. Ensure that any negative budgets are budgeted to negative reserve accounts.

					*** Detail Re	
				Budge	eted	
Account	Funding Source	Inter Fund	Description	Certified	Authorized	
51576000	3000		FLEXIBLE SPENDNG SVG ACCT-FEDERAL	0.00	0.00	
			FUNDS			
51624000			GRIEVANCE SETTLEMENT	0.00	0.00	
51625000			ST DISABILITY PMT	0.00	0.00	
51631000			WRKER COMP-MED PAYMENTS	11,764.00	11,764.00	
51660000			TAX EMP REIMB/ALLOW	1,420.00	1,420.00	
51700000			CHANGE IN ACCRD VACATION	0.00	0.00	
51099999			PERSONAL SERVICES	52,643,619.00	52,643,619.00	
52109999			PURCHASED CONTRACTUAL SERVICES	675,268.00	675,268.00	
52309999			REPAIR SERVICES	1,920.00	1,920.00	
52409999			MAINTENANCE AGREEMENTS	608,961.00	608,961.00	
52509999			RENTALS/LEASES	461,131.00	461,131.00	
52709999			TRAVEL & OTHER EMPLOYEE EXPENSE	221,354.00	221,354.00	
52809999			COMMUNICATION AND IT SERVICES	865,178.00	865,178.00	
52909999			OTHER SERVICES	60,074.00	60,074.00	
52099999			PURCHASED SERVICES	2,893,886.00	2,893,886.00	
53099999			SUPPLIES	276,478.00	276,478.00	
54099999			PROPERTY, PLANT & EQUIPMENT	286,503.00	286,503.00	
55099999			OTHER EXPENSES AND ADJUSTMENTS	8,412,161.00	8,412,161.00	
57100039			MANAGEMENT FLEX RESERVE	(3,042,126.00)	(3,042,126.00)	

This one is okay because it's a negative reserve account

3. If there are negative budgets, a budget realignment will be necessary to correct them prior to closeout.

## 3 & 4. Review for Over-Expended Funds & Accounts

Agencies and NCSSM should ensure that no unauthorized over-expenditures have occurred. The budgeted line items are the maximum amount of spending authorized by the General Assembly. Over-expenditures need to be corrected either by fixing expenditures that were coded to the wrong line item or through a budget revision that increases the budget of the line item and notes the relevant authority provided by the General Statutes or session law.

**Responsibility for Over-Expenditure Check:** In reviewing for over-expended NCFS budget funds, agencies electing to budget at the AMU/Agency Program/Project level, should check for no over-expenditures at that level; OSBM will conduct its review at the budget code and budget fund level.

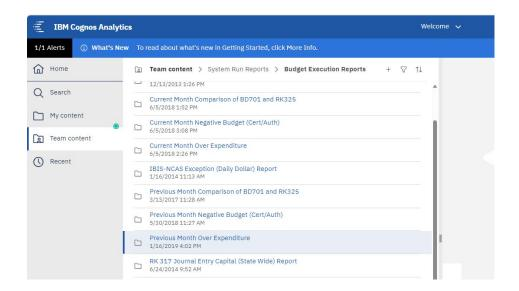
In reviewing for over-expended accounts, agencies should review at the following levels:

- At the NCFS Natural Account AND Funding Source for accounts 51XXXXXX
- At the NCFS parent account level 1 for accounts 520XXXXX through 550XXXXX
- At the NCFS Natural Account level for accounts 56XXXXXX through 58XXXXXX

## To perform the check:

### **NCFS Agencies and NCSSM Only**

 Run the Previous Month Over-Expenditure report in IBIS (IBIS Location: Team Content > System-Run Reports > Budget Execution Reports > Previous Month Over-Expenditure). Check for any differences between IBIS and NCFS at the budget code, budget fund, and detail account levels.



2. If there are any over-expended funds or accounts, a budget revision will be necessary before quarterly or year-end closeout. If there are over-expenditures, the report below will list them. It downloads as an Excel file, and only over-expended funds or accounts will be listed. If your agency does not appear in the report, it means you do not have an over-expenditure.

Previous Month Over Expenditure Excel Export from IBIS

		Previous Month Over Expend	liture				
Budget Fund	Account Code	OSC Actual Amount	OSC Certified Amount	OSC Authorized Amount	OSC Over Expenditure		
100002	51110000	\$1,430,843.64	\$0.00	\$0.00	(\$1,430,843.64)		
100002	51310000	\$331,562.04	\$0.00	\$0.00	(\$331,562.04)		
100002	51460000	\$76,578.86	\$0.00	\$0.00	(\$76,578.86)		
100002	51510000	\$147,792.63	\$0.00	\$0.00	(\$147,792.63)		
100002	51520000	\$428,065.16	\$0.00	\$0.00	(\$428,065.16)		
100002	51560000	\$207,970.76	\$0.00	\$0.00	(\$207,970.76)		

## **NCFS Interface Agencies**

- 1. Review the BD 701 at the budget fund level and detailed account level to identify any over-expended funds and accounts. Over-expenditures will show as negatives in the unexpended/unrealized authorized column of the BD 701.
- 2. This report can be pulled within the "Reports and Analytics" section of NCFS through Custom > FBR Custom > Report > Budget > "NC Budget to Actual (701) Certified Report (RPTBE006).





## North Carolina Financial System Office of State Controller udget to Actual (701) Certified Report (RPT-BE

NC Budget to Actual (701) Certified Report (RPT-BE-006)  $$^{11/08/2023\,11:32:49\;\mathrm{AM}}$$ 

Parameters		
Agency	Budget Code	Period
0300-OFFICE OF THE GOVERNOR	13005-OFF OF STATE BUDGET AND MANAGE	Aug-23

	OF THE GOVERN											
13005-OFF OF	STATE BUDGET	AND MANA	GE									
					*** Summar	y by Account ***						
				Budg	eted	Ac	tual	Unexpended	/Unrealized	Encur	nbrances	
Account	Funding Source	Inter Fund	Description	Certified	Authorized	Current-Month	Year-To-Date	Certified	Authorized	Obligations	Unpaid Invoices + Inventory Receipts	Rate
Expenditures-	Budget and Actual											
51110000	1000		EPA-REG SALARIES-APPROPRIATIONS	0.00	0.00	73,577.43	148,365.18	(148,365.18)	(148,365.18)	0.00	0.00	0.00
51210000	1000		SPA-REG SALARIES-APPROPRIATIONS	0.00	0.00	411,999.48	828,619.27	(828,619.27)	(828,619.27)	0.00	0.00	0.00
51210000	2000		SPA-REG SALARIES-RECEIPTS	0.00	0.00	49,001.03	95,502.06	(95,502.06)	(95,502.06)	0.00	0.00	0.00
51460000	1000		EPA&SPA-LONGVTY PAY- APPROPRIATIONS	0.00	0.00	0.00	7,376.00	(7,376.00)	(7,376.00)	0.00	0.00	0.00
51510000	1000		SOCIAL SEC CONTRIB-APPROPRIATIONS	0.00	0.00	35,545.33	72,134.98	(72,134.98)	(72,134.98)	0.00	0.00	0.00
51510000	2000		SOCIAL SEC CONTRIB-RECEIPTS	0.00	0.00	3,520.34	6,857.92	(6,857.92)	(6,857.92)	0.00	0.00	0.00
51520000	1000		REG RETIRE CONTRIB-APPROPRIATIONS	0.00	0.00	103,610.24	225,812.22	(225,812.22)	(225,812.22)	0.00	0.00	0.00
51520000	2000		REG RETIRE CONTRIB-RECEIPTS	0.00	0.00	10,515.39	21,908.16	(21,908.16)	(21,908.16)	0.00	0.00	0.00
51560000	1000		MED INS CONTRIB-APPROPRIATIONS	0.00	0.00	35,214.59	70,429.18	(70,429.18)	(70,429.18)	0.00	0.00	0.00
51560000	2000		MED INS CONTRIB-RECEIPTS	0.00	0.00	3,977.73	7,955.46	(7,955.46)	(7,955.46)	0.00	0.00	0.00
51576000	0000		FLEXIBLE SPENDNG SVG ACCT- UNDESIGNATED	0.00	0.00	1,019.68	1,993.77	(1,993.77)	(1,993.77)	0.00	0.00	0.00
51099999			PERSONAL SERVICES	0.00	0.00	727,981.24	1,486,954.20	(1,486,954.20)	(1,486,954.20)	0.00	0.00	0.00
52109999			PURCHASED CONTRACTUAL SERVICES	0.00	0.00	321.728.81	437,580,29	(437,580,29)	(437,580,29)	0.00	0.00	0.00
52409999			MAINTENANCE AGREEMENTS	0.00	0.00	2,858.11	3,168.25	(3,168.25)	(3,168.25)	0.00	0.00	0.00
52500000			DENTALS/LEASES	0.00	0.00	681.60	1 363 20	(1 363 20)	(1.363.20)	0.00	0.00	0.00

The BD 701 report above shows some over-expended accounts. This agency will need to submit a budget revision that realigns the budget or budgets eligible over-realized receipts.

- 3. If there are over-expenditures, a revision will be necessary to realign from appropriate accounts with positive balances or the agency may budget eligible over-realized receipts.
- 4. If there are any over-expended funds or accounts, a budget revision will be necessary before end-of-year closeout.

## 5. Over-Realized Receipts

Agencies and NCSSM are required to budget receipts prior to expenditure of those receipts. Any expenditure of over-realized receipts is considered unauthorized prior to OSBM approval of a budget revision budgeting the excess receipts. Agencies and NCSSM should review the BD 701 for any over-realized receipts prior to closeout. Agencies may choose not to budget up some receipts if funds are not needed to cover current year expenditures. Funds will revert at year-end if they are in a General Fund budget code. If funds are in a 2-type, they will become part of next year's beginning balance.

Responsibility for Over-Realized Receipts Check: Agencies and NCSSM at the full NCFS COA level.

- 1. Review revenue accounts in the BD 701 for any over-realized receipts. These will show as negatives in the unexpended/unrealized authorized column.
- 2. Determine if any over-realized receipts represent unearned revenue. Over-realized receipts that represent unearned revenue should not be budgeted until the end of the fiscal year as part of the carryforward process.
- 3. If there are over-realized receipts that are allowed to be budgeted and spent in the current fiscal year, submit a budget revision to budget the additional receipts. Otherwise, over-realized receipts should be left unbudgeted so the funds can revert to the General Fund. In the case of

Special Funds, over-realized receipts that are unspent will not revert and will be added to the fund balance.

### Agency BD701 Summary Report by Account

					*** Summar	y by Account ***						
				Budg	eted	Ac	tual	Unexpended	/Unrealized	Encu	mbrances	
Account	Funding Source	Inter Fund	Description	Certified	Authorized	Current-Month	Year-To-Date	Certified	Authorized	Obligations	Unpaid Invoices + Inventory Receipts	Rate
56600002			DIRECT GRANTS TO GOV ORG	500.000.00	500,000.00	0.00	500,000.00	0.00	0.00	0.00	0.00	1.00
56099999			AID AND PUBLIC ASSISTANCE	500,000.00	500,000.00	0.00	500,000.00	0.00	0.00	0.00	0.00	1.00
				,								-
5800B000		000000	ENCUMBRNC CARRYFWD-DEFAULT BUDGET FUND	0.00	140,000.00	140,000.00	140,000.00	(140,000.00)	0.00	0.00	0.00	1.00
58099999			INTRAGOVERNMENTAL TRANSACTIONS	0.00	140,000.00	140,000.00	140,000.00	(140,000.00)	0.00	0.00	0.00	1.00
			Expenditures	11,964,821.00	12,903,469.00	1,156,709.76	12,659,454.44	(694,633.44)	244,014.56	0.00	0.00	0.98
			Total Cash Expenditures	11,964,821.00	12,903,469.00	1,156,709.76	12,659,454.44	(694,633.44)	244,014.56	0.00	0.00	0.98
Revenues-Est	imated and Actual											
44320000	Inated and ractual		SALE OF SURPLUS PROPERTY	0.00	0.00	(54.28)	0.00	0.00	0.00	0.00	0.00	0.0
4800B000		000000	ENCUMBRNC CARRYFWD-DEFAULT BUDGET FUND	0.00	250,000.00	0.00	250,000.00	(250,000.00)	0.00	0.00	0.00	1.00
48100001		000000	AGENCY OPERATING TRANSFER IN- DEFAULT BUDGET FUND	410,000.00	0.00	0.00	0.00	410,000.00	0.00	0.00	0.00	0.0
48100001		102202	AGENCY OPERATING TRANSFER IN-DEQ 1749 NRG -STATE ENERGY OFFICE BC 14300	0.00	185,210.00	0.00	185,210.00	(185,210.00)	0.00	0.00	0.00	1.0
48T00001		000000	RETIREE SUPPLEMENT RESERVE- TRANSFER IN-DEFAULT BUDGET FUND	15,243.00	15,243.00	0.00	15,243.00	0.00	0.00	0.00	0.00	1.0
48U00001		000000	UNFUNDED SOLVENCY LIABILITY RESERVE -TRANSFER IN-DEFAULT BUDGET FUND	15,628.00	15,628.00	0.00	15,628.00	0.00	0.00	0.00	0.00	1.0
58220000			REIMBURSEMENT-DUAL EMPLOY	0.00	4,306.00	0.00	4,306.00	(4,306.00)	0.00	0.00	0.00	1.00
58300017			REIMB-STATE AUDITOR'S OFFICE	0.00	0.00	0.00	6,825.00	(6,825.00)	(6,825.00)	0.00	0.00	0.0
58300025			REIMB-STATE CONTROLLER'S OFFICE	150,859.00	277,470.00	33,737.88	323,915.70	(173,056.70)	(46,445.70)	0.00	0.00	1.17
58300026			REIMB-DEPT OF TRANSPORTATION	159,374.00	159,374.00	10,744.08	132,167.49	27,206.51	27,206.51	0.00	0.00	0.83
58300045			REIMB-DEPARTMENT OF COMMERCE	0.00	23,717.00	0.00	23,716.16	(23,716.16)	0.84	0.00	0.00	1.00
58300077			REIMB-DEPT OF HEALTH&HUMAN RESOURCES	0.00	0.00	0.00	18,790.38	(18,790.38)	(18,790.38)	0.00	0.00	0.00
58300219			REIMB- OSBM	28,840.00	787,644.00	0.00	656,992.95	(628,152.95)	130,651.05	0.00	0.00	0.83
			Revenues	779,944.00	1,718,592.00	44,427.68	1,632,794.68	(852,850.68)	85,797.32	0.00	0.00	0.95

## 6. Salary Reserve Balances

Agencies and NCSSM should ensure that no negative salary reserve balances exist in salary control in IBIS at the Budget Fund/Natural Account/Fund Source level (Note: agencies that elect to budget positions at the AMU/Agency Program/Project level should ensure no negative salary reserve at the level at which they budget). A negative salary reserve would indicate that an agency has committed more salary dollars than are available in the budget, effectively setting up an agency to have overexpenditures in a salary account. Differences in FTE must also be resolved for year-end closeout.

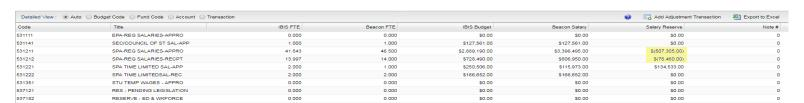
Responsibility for Salary Reserve Balance Check: Agencies at the detailed account level.

#### To perform the check:

Run the Salary Control Summary – Salary Reserve report in IBIS (IBIS Location: Team Content > Self-Service Reports > Budget Execution Reports > Salary Control Summary – Salary Reserve).
 \*Run as Excel data and select all budget codes for the agency BRU

- 2. To research any items identified click on the Salary Control tab in IBIS. An agency can also run the IBIS Salary Control Summary Report in Excel if preferred.
- 3. From the dropdown menus, click on the agency, biennium, and year, and then click "refresh."
- 4. Click on each budget fund and check the detailed view by account for any accounts that show a negative salary reserve balance. This view compares the IBIS Budgeted salary with the actual salary amount reflected in Beacon.
- 5. If there are any negative reserves, run the Salary Control Reconciliation Report in IBIS from Team Content > Self-Service Reports > Budget Execution Reports > Salary Control – Reconciliation Report. Review this report for sources of FTE imbalance between IBIS and Beacon.
  - a. If FTE are in parity, review for instances when Beacon salary for a position was raised without an increase in IBIS budget for the same position.
  - For additional information on Salary Control review, see the OSBM's Salary Control Review Job Aid and Salary Control Review Checklist.

## Agency Salary Control Output in IBIS



This agency is showing a negative salary reserve in two accounts. These accounts showing negative salary reserve should be fixed with a budget revision.

## 7. Special Funds

When reviewing special funds for closeout, agencies are responsible for performing the other checks outlined in this job aid – e.g. ensuring there are no negative budgets unless authorized, no over-expended accounts, etc. – but the primary agency responsibility is to ensure there are no negative balances. A negative balance indicates that the special fund is over-expended. The over-expenditure may be the result of misclassified expenditures or unrecorded receipts. Please contact your OSBM and OSC analysts for assistance identifying the cause of a negative fund balance.

Responsibility for Special Funds Check: Agencies, NCSSM and OSBM at budget fund level.

- 1. Run the BD-704 report in NCFS (RPT-RTR-015) for any special funds.
- Check that the "ending balance" is not negative. (Tip: NCFS breaks out each special fund budget code into different tabs. Check each tab during this step.)
   No problem here!

Budget Fund	Description	Amount Type	Beginning Cash	Allotments	Additions (Revenue)	Deductions (Expenditure)	Assets/Liabilities/Equity	Ending Cash Calculated	Ending Balance Actual	Difference
231004	DHHSMENHLTH 2280 WRIGHT SCHOOL - SPECIAL FUND BC 24460	PTD	12,068.72	0.00	0.00	0.00	0.00	12,068.72	12,068.72	0.00
231004	SCHOOL - SPECIAL FUND BC 24460	YTD	705.18	0.00	19,363.70	8,000.16	0.00	12,068.72	12,068.72	0.00
231006	DHHSMENHLTH 2290 MH FACILITY FUNDS BC 24460	PTD	139,559.83	0.00	0.00	0.00	0.00	139,559.83	139,559.83	0.00
231006	DHHSMENHLTH 2290 MH FACILITY FUNDS BC 24460	YTD	139,559.83	0.00	0.00	0.00	0.00	139,559.83	139,559.83	0.00
231007	DHHSMENHLTH 2295 LOTTERY - GAMBLING PREVENTION BC 24460	PTD	754,210.88	0.00	83,300.00	7,811.62	0.00	829,699.26	829,699.26	0.00
231007	DHHSMENHLTH 2295 LOTTERY -	YTD	871,320.70	0.00	416,900.00	458,521.44	0.00	829,699.26	829,699.26	0.00

## 8&9. Federal Funds

State agencies should reconcile receipt-supported expenditures and related collection of receipts to ensure they are in balance unless an exception is approved by OSBM.

Responsibility for Federal Funds Check: Agencies and OSBM at budget fund level.

### To perform the check:

- Run the BD 701 report in NCFS (RPT-RTR-152) (grouped by Project if agency is using segment to track grants) and check individual funds to ensure expenditures are in balance with anticipated federal receipts.
- 2. If there are excess federal funds in the General Fund operating funds, return to the federal fund budget code ("3-Type") for your agency.

## 10. Reserve Accounts

Reserve accounts 57XXXXXX) are used for appropriations in which the specific line-item budgets are not known at the time of certification or require OSBM approval before allocation for expenditure. Expenditures may not be classified to reserve accounts. After the agency or NCSSM knows how the funds will be expended, agencies should submit a Type 11 revision to distribute these funds to the appropriate accounts. Unless specified otherwise in legislation, funds budgeted to reserve accounts will revert at the end of the fiscal year.

Responsibility for Reserve Account Check: Agencies and NCSSM at the detailed account level.

## To perform the check:

Review the BD 701 Summary by Account for any 57XXXXXX accounts with budgeted funds. This
report can be pulled within the "Reports and Analytics" section of NCFS through Custom > FBR
Custom > Report > Budget > "NC Budget to Actual (701) Certified Report (RPTBE006).



## North Carolina Financial System Office of State Controller

## NC Budget to Actual (701) Certified Report (RPT-BE-006)

11/08/2023 11:45:30 AM

Agency	Budget Code	Period
0300-OFFICE OF THE GOVERNOR	13005-OFF OF STATE BUDGET AND MANAGE	Aug-22

	OF THE GOVERN													
13005-OFF OF	STATE BUDGET	AND MANA	GE		*** 0	1 4								
	*** Summary by Account ***													
				Budg	geted	Ac	ctual	Unexpended	/Unrealized	Encui	mbrances			
Account	Funding Source	Inter Fund	Description	Certified	Authorized	Current-Month	Year-To-Date	Certified	Authorized	Obligations	Unpaid Invoices +	Rate		
			·							Ü	Inventory Receipts			
57208000			RES-STATE HEALTH PLAN	20,487.00	20,487.00	0.00	0.00	20,487.00	20,487.00	0.00	0.00	0.00		
57209000			RES-LABOR MARKET ADJUST	64,827.00	64,827.00	0.00	0.00	64,827.00	64,827.00	0.00	0.00	0.00		
57999999			RESERVES	386,773.00	386,773.00	0.00	0.00	386,773.00	386,773.00	0.00	0.00	0.00		
			Expenditures	11,894,975.00	12,191,317.00	1,030,265.40	1,988,919.91	9,906,055.09	10,202,397.09	0.00	0.00	0.98		

- 2. If there are any funds budgeted in a 57XXXXXXX account and the agency or NCSSM knows how these funds will be expended, a budget revision may be submitted to distribute the budgeted funds.
- 3. If so, and the agency cannot spend funds prior to the end of the fiscal year, the OSBM analyst should be contacted to determine if funds may be carried forward.
- 4. Agencies are required to return an excess LI and benefit reserves to the Salary Adjustment Reserve. This includes excess in accounts for compensation increases, retirement, and state health plan. LMAR may be retained and used in the next fiscal year.

# 11. No budget recorded in clearing budget funds and/or clearing accounts.

## 12. Carryforward

Responsibility for Carryforward Check: Agencies, NCSSM and OSBM at budget fund level.

#### To perform the check:

- 1. Retrieve the BD-701 (RPT-BE-006)
- 2. During the fiscal year, verify that all carryforward revenues are budgeted as approved by OSBM and transferred to the agency by OSC.
- 3. (Year-End ONLY) The closeout memo provides a detailed job aid for the carryforward process and is available on the <u>OSBM Website</u>. Please refer to the memo and carryforward job aid if you have questions related to this part of the year-end closeout process.

## 13 & 14. Allotments

Allotments provide the authority to spend funds, and agencies and NCSSM may not spend beyond the current total funds allotted. While an agency may collect more receipts than allotted, over-realized receipts may not be spent before they are budgeted.

Responsibility for Allotment Check: Agencies, NCSSM, and OSBM check the BD 702.

#### To perform the check (quarter-end):

- Run the NC Allotments to Cash Availability (702) Report (RPT-BE-012) report in NCFS (Tools/Reports and Analytics/Browse Catalog/Shared Folders/Custom/FBR Custom/Report/Budget)
- 2. Compare year-to-date actual expenditures and receipts with the allotted expenditures and receipts on the BD 702 report.
- 3. If year-to-date actual expenditures exceed allotted expenditures, the agency will need to submit an additional allotment request before year-end closeout.
- 4. Agencies and NCSSM should also ensure that allotment totals match IBIS allotment totals.

Agency	1000-DEPARTMENT OF AGRICULTURE						
Budget Code	13700-DACS-GENERAL						
Budget Fund	All						
Period	Dec-22						
Budget Code	13700-DACS-GENERAL						
Titles	Budget	Unallotted	Allotted	Current Month	Quarter To Date	Year To Date	Unexpended
Expenditures	272,914,523.00	135,004,052.00	137,910,471.00	28,809,552.12	65,914,552.47	136,231,837.62	136,682,685.3
Revenues	96,269,060.00	38,138,096.00	58,130,964.00	8,315,205.99	25,649,146.70	57,480,063.88	38,788,996.1
Excess of Expenditure - Over (Under) Revenues	176,645,463.00	96,865,956.00	79,779,507.00	20,494,346.13	40,265,405.77	78,751,773.74	97,893,689.2
(Under) Revenues							
Analysis of Cash				Current Month	Quarter To Date	Year To Date	
,	Beginning Balance			21,522,079.39	1,678,632.03	0.00	
Add:	3 3						
	(+) Allotments/Revisions			0.00	39,614,507.00	79,779,507.00	
Less:							
	(-) Reversions			0.00	0.00	0.00	
	(-) Excess per BD701			20,494,346.13	40,265,405.77	78,751,773.74	
Changes In Assets/Liability/Owners							
Equity Direct from Cash Accounts:							
				0.00	0.00	0.00	0.0
	Net Assets/Liabilities/Equity			0.00	0.00	0.00	0.0
	Ending Balance			1,027,733.26	1,027,733.26	1,027,733.26	
	Unexpended Appropriations						97,893,689.2
YTD Allotment Information			Allotted	Current Month	Quarter To Date	Year To Date	Unexpended YTD
Expenditures			137,910,471.00	28.809.552.12	65.914.552.47	136.231.837.62	1,678,633.3
Receipts			58,130,964.00	8,315,205.99	25,649,146.70	57,480,063.88	650,900.1
Assets/Liabilities/Equity			20,130,704.00	0.00	0.00	0.00	0.0
, Landinies, Equity				0.00	0.00	0.00	0.0
Net Allotment			79,779,507.00	20,494,346,13	40.265.405.77	78.751.773.74	1,027,733.2

No problem here!

- Retrieve RK 457 Allotment Summary by Budget Code report from IBIS (IBIS Location: Team Content > Self-Service Reports > Budget Execution Reports > RK 457 Allotments Summary Report).
- 2. Compare year-to-date allotment totals shown on the BD 702 with the year-to-date allotment totals on RK 457. If allotments do not match, contact your budget analyst at OSBM.



# North Carolina Financial System Office of State Controller NC Allotments to Cash Availability (702) Report (RPT-BE-012)

11/13/2023 04:12:04 PM

Parameters	
Agency	1000-DEPARTMENT OF
	AGRICULTURE
Budget Code	13700-DACS-GENERAL
Budget Fund	All
Period	Dec-22

Budget Code	13700-DACS-GENERAL					
Titles	Budget	Unallotted	Allotted	Current Month	Quarter To Date	Year To Date
Expenditures	272,914,523.00	135,004,052.00	137,910,471.00	28,809,552.12	65,914,552.47	136,231,837.62
Revenues	96,269,060.00	38,138,096.00	58,130,964.00	8,315,205.99	25,649,146.70	57,480,063.88
Excess of Expenditure - Over	176,645,463.00	96,865,956.00	79,779,507.00	20,494,346.13	40,265,405.77	78,751,773.74
(Under) Revenues						

neiBis								R		Budget and Mana Summary by Bud	
									ear: 2022-2023		
13700-Agriculture and	d Canaumar Sandaga	Conoral Fur	.d								
13700-Agriculture and	Authorized	s - General Ful	iu								
Description	Budget	First Quarter			Second Quarter				т		
	2022-2023	JULY	AUGUST	SEPTEMBER	Q1 TOTAL	OCTOBER	NOVEMBER	DECEMBER	Q2 TOTAL	JANUARY	FEBI
Requirements	290,377,218	51,640,000	0	20,355,918	71,995,918	54,889,507	0	11,025,046	65,914,553	72,159,769	
Receipts	113,731,755	11,475,000	0	20,355,918	31,830,918	15,275,000	0	11,025,046	26,300,046	23,727,673	
Appropriation	176,645,463	40,165,000	0	0	40,165,000	39,614,507	0	0	39,614,507	48,432,096	
Monthly % Alloted		22.74%	0.00%	0.00%	22.74%	22.43%	0.00%	0.00%	22.43%	27.42%	
Cummulative % Alloted					22.74%				45.16%		
									137,910,471		
									58,130,964		
									79,779,507		

## 15. Reversions – Year-End Only

State agencies and NCSSM are required to revert unexpended allotted funds ONLY at fiscal year-end. Therefore, allotted funds that have not been expended will remain with the agency and be available for use throughout the fiscal year. Agencies will need to submit a Year-End Reversion Allotment to OSBM for approval to revert any unspent allotted funds at year-end. OSBM has prepared a job aid to facilitate this process, and the job aid can be found on the OSBM Website.

#### **State Capital and Infrastructure Fund Reversions**

Pursuant to G.S. 143C-4-3.1(g), all unused State Capital and Infrastructure Funds that have been appropriated to agencies operating budget codes must revert to the State Capital and Infrastructure Fund based on the requirements in the specific appropriation. The State Capital and Infrastructure Fund is located in the Office of State Budget and Management, Budget Code 24001, and the reversion interfund is 201355.

**Responsibility for Allotment Check:** At year-end, all unspent funds must revert to the General Fund. Agencies and NCSSM will use the Operating Allotment form in IBIS to revert all unspent, allotted funds. Once this has been completed, agencies must check the BD 702 to ensure appropriate reversion of funds.

1. Agencies and NCSSM should ensure year-end reversion entry was correct and properly interfaced with NCFS by comparing "Allotted" and "Year To Date" on the BD 702; these columns should be equal for expenditures, revenues, and appropriations. The reversion amount will be reflected in the "Excess of Expenditure" row of the "Unallotted" and "Unexpended" columns, as well as in the "Unexpended Appropriations Row." Ending Balance in the budget code should also indicate zero, or no cash on hand.



# North Carolina Financial System Office of State Controller NC Allotments to Cash Availability (702) Report (RPT-BE-012) 7/29/2025 11:26

Parameters	
Agency	XX00-AGENCY NAME
Budget Code	All
Budget Fund	All
Period	Jun-25

1XXXX-AGENCY NAME-

Dauger code	GENERAL						
Titles	Budget	Unallotted	Allotted	Current Month	Quarter To Date	Year To Date	Unexpended
Expenditures	14,000,000.00	531,624.18	13,468,375.82	1,122,364.65	3,367,093.96	13,468,375.82	531,624.18
Revenues	2,000,000.00	123,376.05	1,876,623.95	156,385.33	469,155.99	1,876,623.95	123,376.05
Excess of Expenditure - Over	12,000,000.00	408,248.13	11,591,751.87	965,979.32	2,897,937.97	11,591,751.87	408,248.13
(Under) Revenues							
Analysis of Cash				Current Month	Quarter To Date	Year To Date	
	Beginning Balance			1,374,227.45	306,186.10	0.00	
Add:							
	(+) Allotments/Revisions			(408,248.13)	2,591,751.87	11,591,751.87	
Less:							
	(-) Reversions			0.00	0.00	0.00	
	(-) Excess per BD701			0.00	0.00	0.00	
Changes In Assets/Liability/Owners Equity							
Direct from Cash Accounts: 32119800 RESV BAL-MONTHLY ACCRUALS				0.00	0.00	0.00	0.00
11112000 CSH/BNK-NON INT BEAR CHK				0.00	0.00	0.00	0.00
	Net Assets/Liabilities/Equity			0.00	0.00	0.00	0.00
	Ending Balance			0.00	0.00	0.00	
	Unexpended Appropriations						408,248.13
YTD Allotment Information			Allotted	Current Month	Quarter To Date	Year To Date	Unexpended YTD
Expenditures			13,468,375.82	1,122,364.65	3,367,093.96	13,468,375.82	•
Receipts			1,876,623.95	156,385.33	469,155.99	1,876,623.95	0.00
Assets/Liabilities/Equity			- 1	0.00	0.00	0.00	0.00
Net Allotment			11.591.751.87	965,979.32	2.897.937.97	11.591.751.87	0.00

End

2. If there is a discrepancy, another allotment entry may be required. Corrections will need to be made prior to year-end closeout.